

# **SPECIFICATION**

Part No. : **GGBLA.01.A** 

Product Name : Unifier GPS/GLONASS/GALILEO/BEIDOU

Ceramic SMD Antenna


Feature : 3.2\*1.6\*0.5mm

Low profile Ceramic Loop antenna

Omnidirectional

**RoHS Compliant** 





SPE-13-8-092/F/PK Page 1 of 19



#### 1. Introduction

Taoglas have developed a unique ceramic miniature loop antenna series for GPS-GLONASS-GALILEO-BEIDOU applications. At 3.2\*1.6\*0.5mm, the Unifier GGBLA.01.A Loop antenna is a miniature edge mounted SMD antenna, designed for small space requirements. Typical applications are small sized automotive navigation or position tracking systems and hand-held devices when GNSS function is needed.

The radiation pattern is more omnidirectional than traditional patch antennas. The Unifier antenna series wide bandwidth allows high efficiency, stable reception on all three GPS, GLONASS and BeiDou bands from 1555MHz to 1602MHz

Efficiencies of 64% to 85% are achievable. Peak gain of 3.3dBi places this antenna gain performance within the range of a much larger 15mm to 18mm patch antennas.

Based on the loop effect this antenna works best when placed on the centre of the edge of the board, but can still work better than traditional linear polarized chip antennas even when placed at corners as substitute.

The Unifier GGBLA.01.A is delivered on tape and reel and now allows M2M customers to use an omnidirectional antenna in devices where orientation of the product is unknown. Like all small antennas, care must be taken to ensure the device ground-plane layout and antenna matching has been done correctly, Taoglas offers professional gerber review, transmission line design, general integration support and final matching service of the GGBLA.01.A on your device board at our regional labs worldwide. Contact your regional Taoglas sales office for immediate support.



# 2. Specification

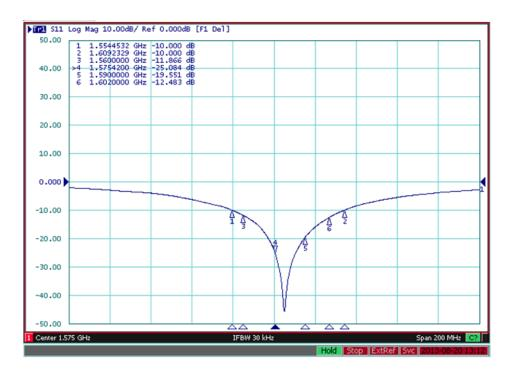
#### Measured on a 80\*40mm ground plane

ELECTRICAL GPS/GALILEO BAND									
Working Frequency*	1575.42MHz								
VSWR	2.0 : 1 max								
Polarization	Linear								
Gain	Peak gain: 3.2 Typ.								
Impedance	50 Ω								
ELECTRICAL GLONASS BAND									
Working Frequency*	1598~1608MHz								
VSWR	2.0 : 1 max								
Polarization	Linear								
Gain	Peak gain: 2.6 Typ.								
Impedance	50 Ω								
ELECTR	ELECTRICAL COMPASS-BEIDOU BAND								
Working Frequency*	1561 MHz								
VSWR	2.0 : 1 max								
Polarization	Linear								
Gain	Peak gain: 2.8 Typ.								
Impedance	50 Ω								
	MECHANICAL								
Dimensions	3.2 x 1.6 x 0.5 mm								
Material	Ceramic								
ENVIRONMENTAL									
Operation Temperature	-40°C to 85°C								
Storage Temperature	-40°C to 85°C								
Humidity	20% to 70%								

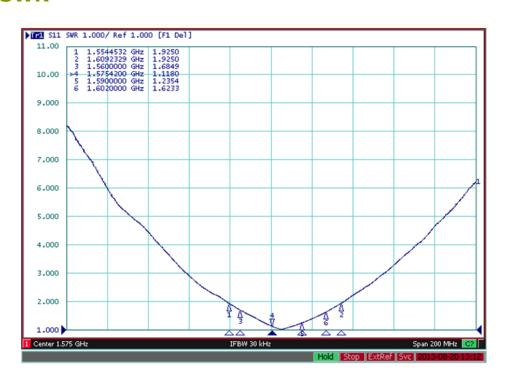


### 3. Antenna Characteristics

#### 3.1. Return Loss

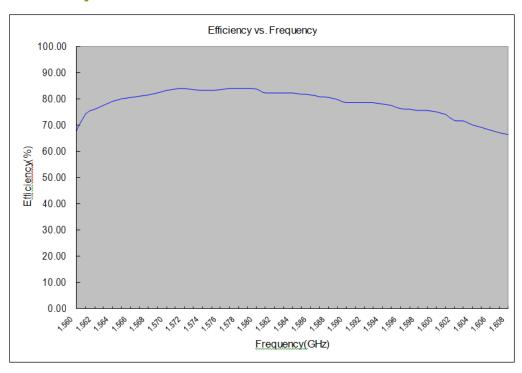


#### **3.2. VSWR**





#### 3.3. Efficiency



# 3.4. Efficiency and Gain table

71.63 70.16 69.20 68.09 67.16 66.39

2.36 2.31 2.28

2.46 2.41

Efficiency(%)

2.58

2.54


Gain(dBi)

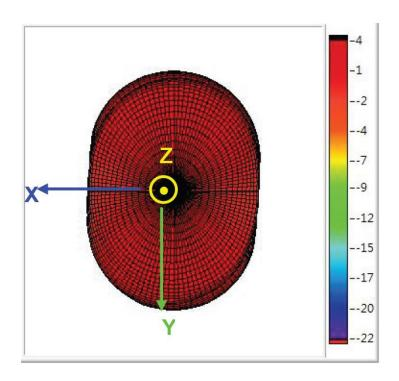
				-																	
Frequency(GHz)	1.560	1.561	1.562	1.563	1.564	1.565	1.566	1.567	1.568	1.569	1.570	1.571	1.572	1.573	1.574	1.575	1.576	1.577	1.578	1.579	1.580
Efficiency(dB)	-1.68	-1.29	-1.18	-1.10	-1.02	-0.97	-0.94	-0.91	-0.88	-0.85	-0.79	-0.77	-0.76	-0.78	-0.79	-0.79	-0.78	-0.76	-0.76	-0.75	-0.77
Efficiency(%)	67.93	74.32	76.22	77.64	79.09	80.00	80.55	81.11	81.67	82.24	83.38	83.77	83.96	83.58	83.38	83.43	83.58	83.96	83.96	84.16	83.77
Gain(dBi)	2.82	2.90	2.99	3.05	3.10	3.14	3.17	3.20	3.21	3.24	3.29	3.29	3.30	3.28	3.29	3.29	3.29	3.29	3.29	3.28	3.26
Frequency(GHz)	1.581	1.582	1.583	1.584	1.585	1.586	1.587	1.588	1.589	1.590	1.591	1.592	1.593	1.594	1.595	1.596	1.597	1.598	1.599	1.600	1.601
Efficiency(dB)	-0.84	-0.84	-0.85	-0.85	-0.87	-0.89	-0.93	-0.94	-0.98	-1.05	-1.04	-1.04	-1.04	-1.07	-1.10	-1.17	-1.19	-1.21	-1.21	-1.24	-1.30
Efficiency(%)	82.36	82.43	82.24	82.24	81.86	81.49	80.74	80.55	79.82	78.54	78.72	78.72	78.72	78.18	77.64	76.43	76.05	75.70	75.70	75.18	74.14
Gain(dBi)	3.16	3.17	3.14	3.12	3.11	3.08	3.05	3.03	2.99	2.93	2.93	2.92	2.90	2.88	2.84	2.82	2.77	2.75	2.74	2.71	2.66
Frequency(GHz)	1.602	1.603	1.604	1.605	1.606	1.607	1.608														
Efficiency(dB)	-1.65	-1.45	-1.54	-1.60	-1.67	-1.73	-1.78														



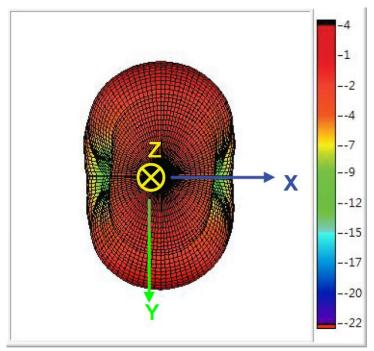
# 4. 3D Antenna Radiation Pattern

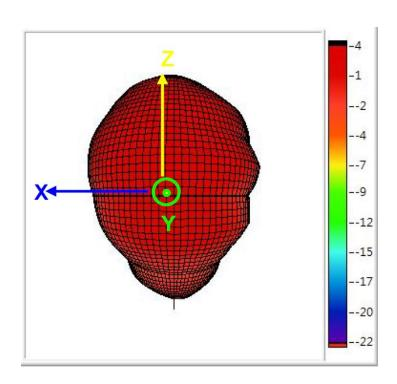
### 4.1. BeiDou 1560MHz (80\*40mm Ground Plane)








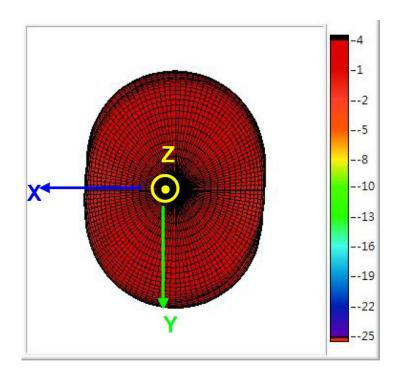




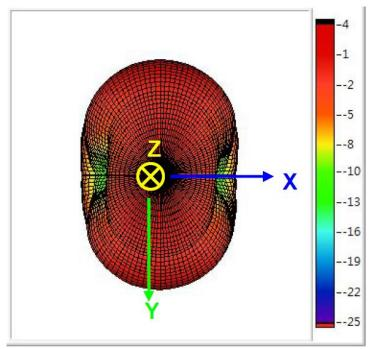


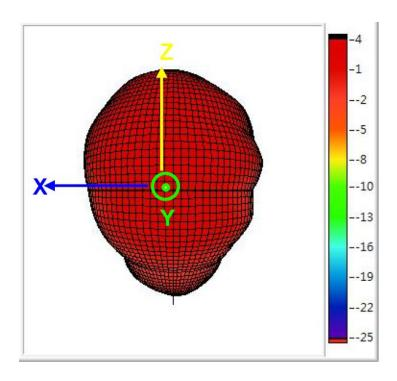
# 4.2. GPS/GALILEO 1575MHz (80\*40mm Ground Plane)








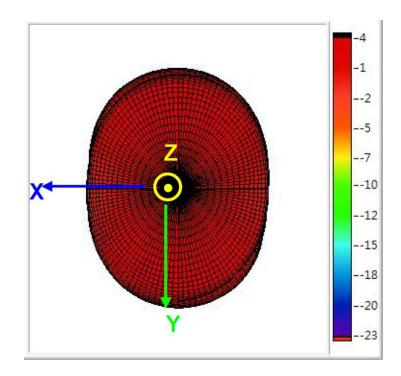




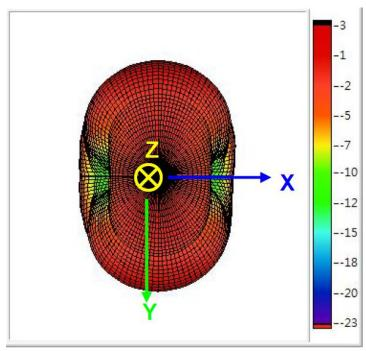


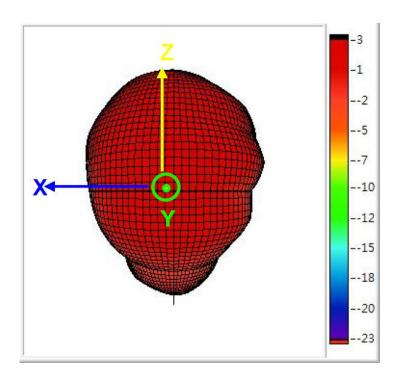
# 4.3. GLONASS 1602MHz (80\*40mm Ground Plane)







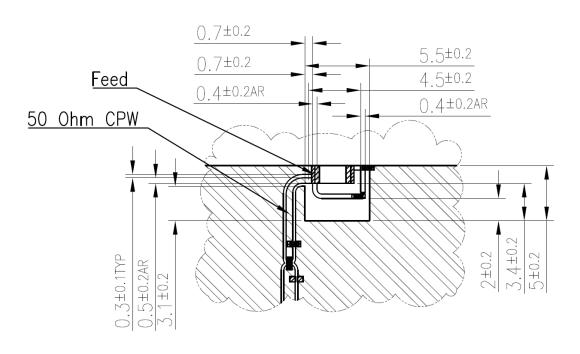


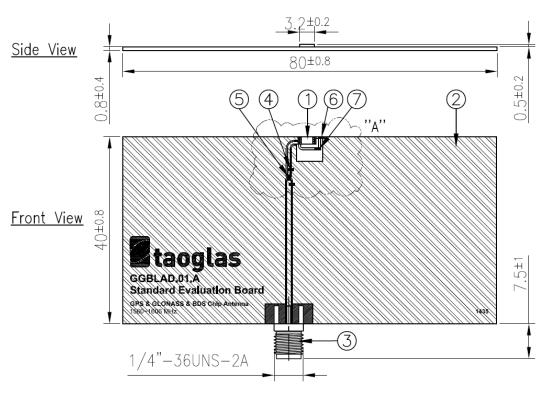




# 5. Mechanical Drawing (Unit: mm)

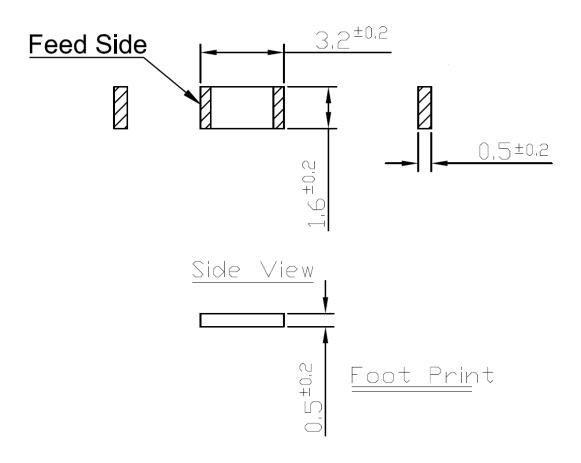
#### 5.1. Drawing EVB







### **5.2. Antenna Drawings**



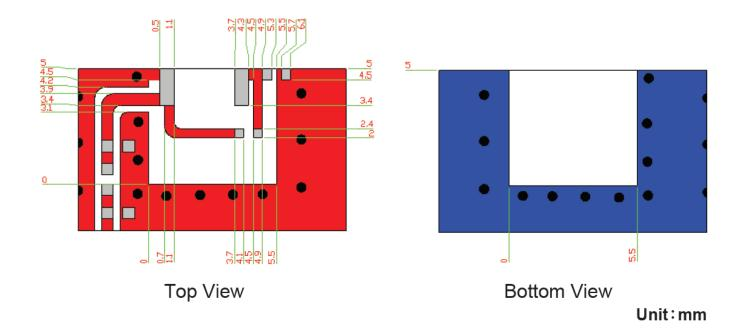
	Name	P/N	Material	Finish	QTY
1	WLAD.01 Antenna	001513H000012A	Ceramic	N/A	1
2	WLAD.01 EVB Board	100213H000012A	Composite 0.8t	Black	1
3	SMA(F) ST	200413B000012A	Brass	Au Plated	1
4	Capacitor 0.8pF (0402)	001516L010012A	Ceramic	N/A	1
5	Capacitor 2.7pF (0402)	001513F010012A	Ceramic	N/A	1
6	Capacitor 22pF (0402)	001516B040012A	Ceramic	N/A	1
7	Capacitor 0.5pF (0402)	001516L020012A	Ceramic	N/A	1

#### NOTES:

- 1. Solder Area
- Solder Area
  Logo & Text Ink Printing: White
  Copper
  Matching Component



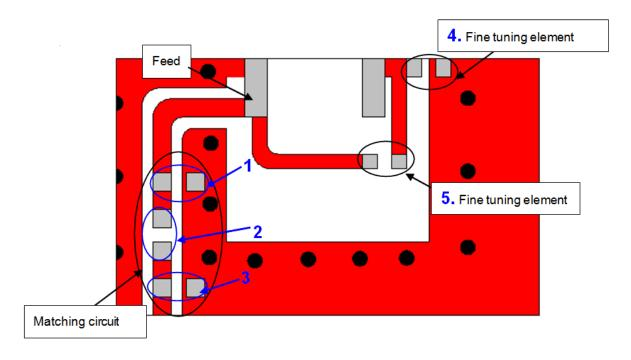
# **6. Layout Guide**



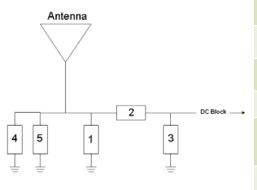


# 7. Frequency tuning

### 7.1. Antenna tuning



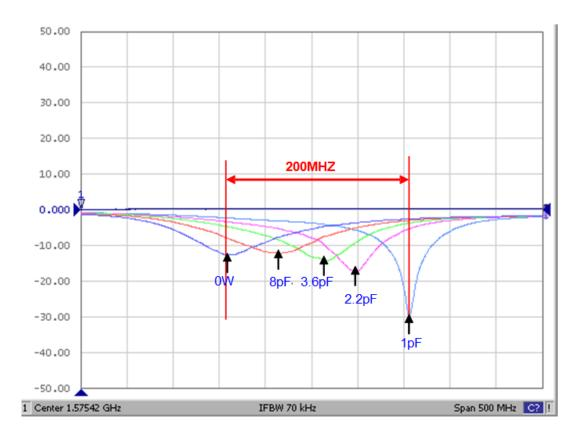
# 7.2. Matching Circuit (center frequency 1575.42Mhz @ 80\*40mm Ground)



System Matching Circuit Component							
Location	Description	Vendor	Tolerance				
1	0.8 pF	DARFON (0402)	±0.1pF				
2	2.7 pF	DARFON (0402)	±0.1pF				
3	N/A	-	-				
Fine Tuning Element 4	22 pF	DARFON (0402)	±0.1pF				
Fine Tuning Element 5	0.5 pF	DARFON (0402)	±0.1pF				

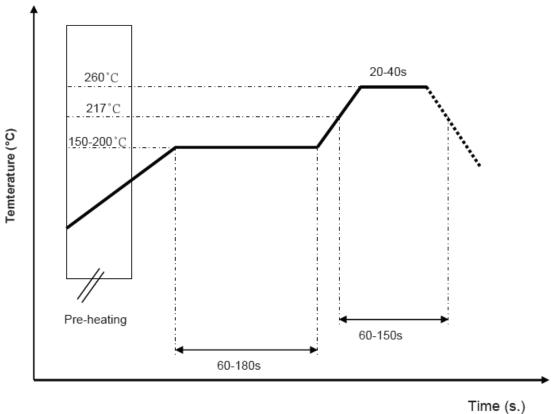


# 7.3. Fine tuning element vs. Center Frequency



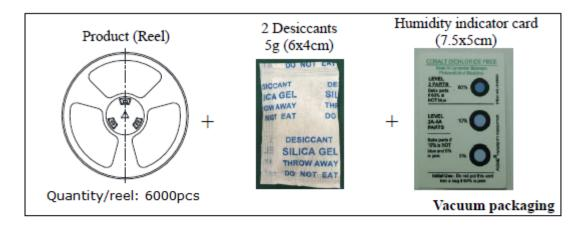


# 8. Recommended Reflow Profile

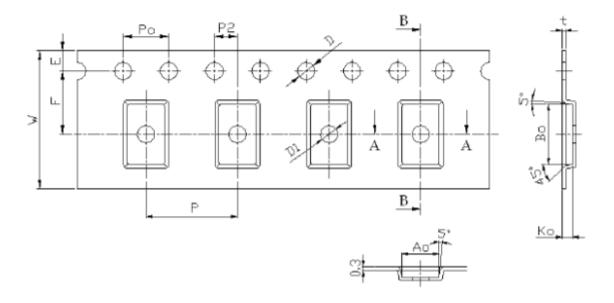




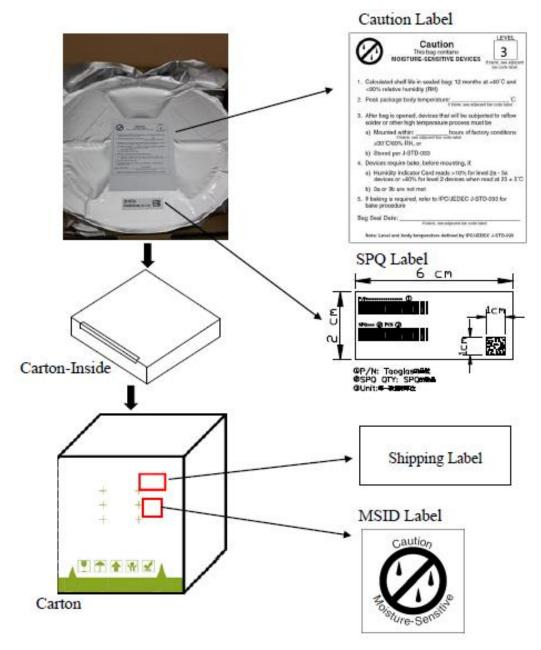
# 9. Packaging



- (1) Quantity / Reel: 6000pcs/Reel
- (2) Plastic tape:







Taoglas makes no warranties based on the accuracy or completeness of the contents of this document and reserves the right to make changes to specifications and product descriptions at any time without notice. Taoglas reserves all rights to this document and the information contained herein.

Reproduction, use or disclosure to third parties without express permission is strictly prohibited.

Copyright © Taoglas Ltd.